# Dr. Veneeth Sidhartan Homeopathic Case Prize Contest March 2020



## A case of bullous impetigo



Definition: Bullous impetigo is a bacterial skin infection caused by Staphylococcus aureus that results in the formation of large blisters called bullae, usually in areas with skin folds like the armpit, groin, between the fingers or toes, beneath the breast, and between the buttocks

#### To participate with the prize contest

Dr Veneeth presents in this paper an interesting homeopathic case for you to study. You can send in your case analysis with the repertory rubrics you suggest, and what remedy you think was prescribed. You have three weeks to send in your analysis. From the submissions who have the most correct and best motivated answers, two prize winners will be selected via a raffle, and they will receive a nice gift from Zeus-soft.

### The analysis & solution by Dr Veneeth

In about three weeks the case analysis and prescribed remedy will be announced via the RadarOpus Freenotes.

#### Case description: A case of bullous impetigo

A young girl age 4 years.

She had eruptions all over the body.

It started with papules, a week ago it started to increased day by day.

They visited a conventional doctor and he advised to apply steroids.

The eruptions are with discharges, sticky thick, stringy, pustular. With a burning pain.

The child sleeps all the time. She has constipated stool which must be removed mechanically. The pain comes and goes suddenly.

It is an introverted closed child, won't speak to strangers, is timid.

She is talking to herself during playing.

- Patient aged 4 years
- Presented with eruptions all over the body
- Pustule, discharging
- Started a week back, as small papular eruptions
- Increased day by day, allopath advised for steroid

- Eruptions joined, big with discharges, sticky, pustules
- Burning
- Child sleeps all the time
- Constipation, stool must be removed mechanically
- Pain comes and goes suddenly
- Introverted, closed child, won't speak to strangers
- Timid
- Talking to herself, mostly during play time

## A few more photos of the eruptions





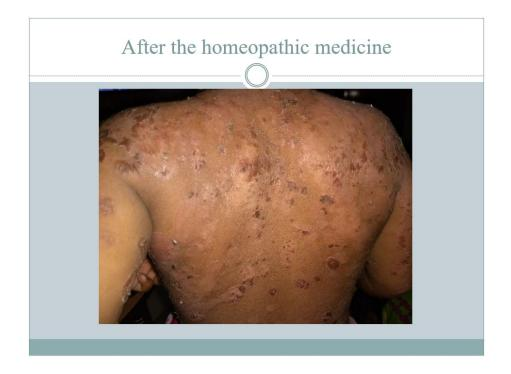




## The homeopathic prescription

A homeopathic remedy was selected and soon the eruptions started to improve, and on day 10 we could announce the case cured!

The result after 4 days:



## After 6 days:



After 10 days:







#### Now smiling with joy :-)



#### How to participate with the contest

To participate with this prize contest, please send in your well-motivated case analysis with the remedies you think Dr. Veneeth had prescribed to the following email address:

#### veneeth.sidharthan.contest@gmail.com

You have about three weeks before the case analysis and winners are announced via the RadarOpus Freenotes.

From the submissions who have the most correct and best motivated answers, two prize winners will be selected via a raffle and receive a nice gift donated by from Zeus-soft.

#### How to download Freenotes

- Open RadarOpus
- From the menu bar HELP, go to Search for content updates

#### How to view the Freenotes

- Open RadarOpus
- from the menu bar FILE, select Open Freenotes

---/---

Read the solution of this case below:

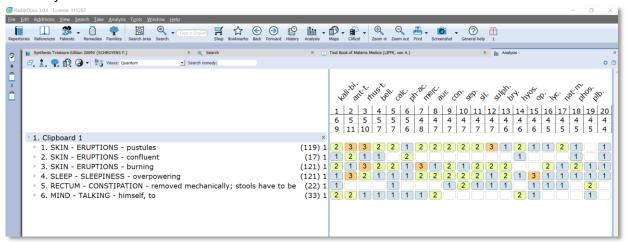
## Case analysis and solution

After selecting the remedy, the case got cured in 10 days, with only a little skin discoloration left where the skin eruptions had been.

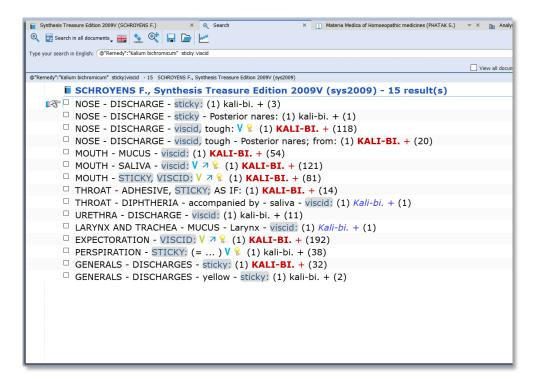
There are many possible rubrics to select, also of all the local parts of the body, but below the **actual symptoms** Veneeth used.

Knowing well the materia medica of the remedy Kali-bi and having experience with similar kind of skin eruption cases, Veneeth was quickly able to decide the prescription. The child received only one dose of **Kali-bi 200C.** 

Dr Veneeth mentioned that with hindsight he could have used a few other rubrics. You will notice that Veneeth in this analysis had not even taken **sticky discharge** rubrics in the analysis.



Below a search for the rubrics in Synthesis of Kali-bi and sticky and/or viscid:



Veneeth suggest that you look up the materia medica of Kali-bi and study especially the section skin to get an impression of all the possible skin problems of this great remedy.

### Participants & Winners of the contest

We received from about 75 homeopaths their case analysis. Only <u>7 participants</u> mentioned the remedy Kali-bi.

#### Winners

Initially we mentioned there would be 2 prize winners, <u>but due to the Corona (Covid-19)</u> <u>epidemic we decided to offer 2 more prizes!</u>

The following 4 winners have been selected via a raffle of the. The winners have already chosen their prizes: mentioned in blue behind the names.

There where two prizes to select from:

- (A) free Synthesis App or,
- (B) an eLearning course Posology from Dr Luc De Schepper.
- Muhammed Labeeb India (very well motivated analysis): Synthesis App
- Eva Visscher Netherlands (very well motivated analysis): ELearning course
- Aravind Rajan India (well motivated analysis): Synthesis App
- Saneera Anzal India (well motivated analysis): ELearning course

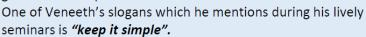
If you still like to communicated about this contest, you can write to: veneeth.sidharthan.contest@gmail.com

#### People who deserve an honorable mention

- Helga Röhrig (correct remedy)
- Guy Loutan (correct remedy)
- Paolo Callegari (correct remedy)
- Ksenija Perse Sajovic (not correct remedy, but well documented analysis)
- **Dr Eyarob Hossain Laskar** (not correct remedy, but well documented analysis)

# Dr. Veneeth's Homeopathic Slogan Keep it Simple!

Dr. Veneeth. Sidharthan is a homoeopathic doctor who comes from a remote village in the Thrissur district of Kerala, India. He has a clinic in which 3 to 4 junior homeopaths in training are working under his guidance. In Kerala there are 5 Medical Homeopathic colleges and many homeopathic practitioners. 100.000 patients seek homeopathic treatment every day from government dispensaries in Kerala.







Dr. Veneeth Sidhartan Kerala India

